MINELAND RECLAMATION AT LTV STEEL MINING COMPANY

LEARNING FROM THE PAST PREPARING FOR THE FUTURE¹

by

David G. Youngman²

LTV Steel Mining Company's Mineland Abstract: Reclamation Program, part of a broader corporate philosophy of multiple resource management, began over forty years ago on Minnesota's Mesabi Iron Range. From research studies which tested plant species, fertilizer needs, planting methods and mulching techniques, the program has been expanded to stabilize large acreages of overburden and tailing materials generated by this major iron ore producer. Control of wind and water erosion with chemicals and vegetation is the primary objective of reclamation, but long-range goals to restore disturbed land productivity are also being met. Since October, 1980, the program has operated within the guidelines of the Minnesota Mineland Reclamation Law. Specific design, operating and cost data are presented regarding reclamation work on pitwall areas, surface and rock stockpiles, tailing basin beach areas and tailing dam backslopes.

Additional Key Words: Site preparation, planting seasons, glacial till, in-pit stockpiling, imprinting, lignin sulfonate, "I" beam sloping equipment, cultipacker, klodbuster, wildlife benefits.

Introduction

LTV Steel Mining Company (formerly Erie Mining Company) is located about 70 miles north of Duluth on the eastern

¹Paper presented at the 1992 National Meeting of the American Society for Surface Mining and Reclamation, Duluth, Minnesota, June 14 - 17, 1992.

²David G. Youngman is Forester, LTV Steel Mining Company, Hoyt Lakes, Minnesota 55750.

end of the Mesabi Iron Range in Northeastern Minnesota. The company is owned by LTV Steel and managed by Cliffs Mining Company. Capable of producing 9.0 Million tons per year (MTY) of high quality iron ore pellets, LTV Steel Mining Company is scheduled to move 45.7 Million tons (MT) of all material in 1992 to produce 7.7 MT of product at its beneficiation facilities at Hoyt Lakes. Mining is active in the Biwabik Iron Formation, where the hard taconite rock is drilled, blasted, loading pockets and hauled to transported by trains to the plantsite.

Proceedings America Society of Mining and Reclamation, 1992 pp 680-691 DOI: 10.21000/JASMR92010680

Here it is crushed, milled and the magnetic iron separated from the gangue. The concentrate reports to the agglomerator where it is mixed with bentonite clay (a binding agent), pelletized and indurated at over 2350°F in vertical shaft furnaces. Finished pellets are stockpiled on-site to cool in preparation for rail car loading and transport 75 miles east on our private railroad to dock facilities at Taconite Harbor on Lake Superior. Here the pellets are loaded into 1,000 foot ore carriers and shipped down the Great Lakes System to the steel mills.

The process of iron ore mining and beneficiation at LTV Steel Mining Company generates three broad classes of solid waste materials: overburden (glacial till and waste rock) from the mining operation (20.5 MTY); tailing resulting from the milling process (17.5 MTY) and a small amount of ash from our coal fired power generating plant at Taconite Harbor. Only the two major solid waste products, overburden and tailings will be discussed in this paper.

History of Reclamation

In order to support a large iron processing ore facility, it was necessary to acquire thousands of acres of land surrounding our operations. Effective use of these properties to meet company goals and public needs was accomplished by establishing a program of multiple resource management. This type of management considers all compatible resources, including minerals, timber, wildlife, water and where safe, recreation. Reclamation of mine generated solid waste materials is an essential part of multiple resource management and has been given a high priority by our company for many years. The goal of our Mineland Reclamation Program has always been to establish

self-sustaining communities of grasses, legumes and trees which will effectively control erosion, improve aesthetic quality and give the land future utility for timber, wildlife and other uses.

Although our little corner of the world has been the butt of many cold weather jokes and has a well deserved reputation as the "icebox of the lower forty-eight", climatic conditions are conducive to vegetation establishment. We average an 111 day growing season. The July mean temperature in Northeastern Minnesota is 67°F and annual precipitation averages 28 inches water equivalent, with 14 inches of that falling as rain during the growing season.

In 1948, Dr. C. O. Rost, a University of Minnesota soil scientist, was contracted to commence field testing various grasses, legumes and woody species on taconite tailings. His final report, submitted to the company in 1954, confirmed that plant establishment was feasible given supplementary nutrient additions.

Extensive in-house plant material and nutrient testing on all solid waste products followed during the 1960's and early 1970's. Under the able leadership of Sam Dickinson, Company Forestry Supervisor who retired in 1978, research knowledge was refined and applied to large scale reclamation plantings. By the late 1970's, we had tested hundreds of plant species and reclaimed thousands of acres of stockpiles, pitwall and tailing basin areas. In 1977, the company received the National Environmental Industry Award for excellence in land All this research and reclamation. extensive land rehabilitation was <u>voluntarily</u> accomplished prior to legislation which created the State of

Minnesota's Mineland Reclamation Law in October, 1980.

Since the effective date of that law, all reclamation activities are governed by rules and regulations set by the Minnesota Department of Natural Resources.

Mine Area Reclamation

Reclamation in the mining areas handling two distinctly requires different types of overburden: glacial till and waste rock. Both materials must be removed in some areas to expose the minable ore body. Till, or surface, is removed directly from the bank, while rock must be drilled and The thickness blasted before moving. of both surface and waste rock varies greatly (0-50+ feet), depending on Three main types of minelocation. created landforms are reclaimed by LTV Company: surface Steel Mining pitwalls, surface stockpiles and rock Surface banks where the stockpiles. mine has reached ultimate limits and completed stockpiles are scheduled for reclamation at the earliest possible date to take advantage of equipment still present in the area. Whereas glacial till provides a somewhat satisfactory medium for plant growth, waste rock does not (Table 1) and must be sheathed with surface material before reclamation can begin.

Pitwall Design Standards

Prior to 1980, surface pitwalls were shaped with crawler tractors to between 2:1 and 3:1 slopes, depending available space and the the on individual machine discretion of Length of slope and bench operators. widths varied with the surface layer Imprinting with track pad thickness. grousers parallel to slope contours is promote good done normally to

microclimatic conditions for seed germination.

TABLE	# 1.	GENE	RAL	PHYS	ICAL.	2	CHEMICAL	SOIL
	PROPE	RTIES	OF	OVER	BURDE	ł	MATERIAL	
	E	ASTER	N MOÈ	SABI	IRON	R	ANGE	

Soil Properties	Surface	Waste Rock
Texture	Silty Sand Glacial Till	-
Compaction	Compacts Mod. Well	Compacts Poorly
Drainage	Well Drained	V. Well Drained
Organic Matter	Low	None
Rock Content	Large Rocks Present	100% Broken Rock
pН	6.0 - 8.0	-
Avail. Nitrogen	15 Lbs./Acre	None
Phos. (P ₂ O ₅)	100 Lbs./Acre	None
Potassium (K ₂ O)	150 Lbs./Acre	None
Toxicity to Plant Matis.	None	None
Color	Light Brown	Gray to Black
Reflectivity	Medium	Low

Since implementation of the mineland reclamation law, more specific standards are followed (Figure 1). A minimum twenty (20) foot bench is maintained between the toe of the surface slope and the crest of the rock portion of the pitwall. Lift heights are kept below 60 feet and the sloped area between benches is shaped with large crawler tractors to no steeper Benches are contoured than 2-1/2:1. into the surface material to control runoff and are wide enough to pool water until infiltration can occur.

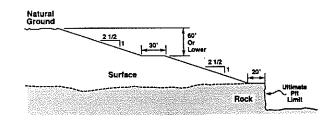


Figure 1. Pitwall Design Standards

Stockpile Design Standards

Stockpiles are generally sited away from the minable ore body so future operations are not encumbered. These stockpile zones are generally defined by intrusions of giants range granite north of the iron formation and an approximate ultimate pit edge all material ratio of 10:1 on the south side of the formation. In recent years, in-pit stockpiling has become a cost effective alternative as sections of mining areas become exhausted.

Surface stockpiles. Past practice on surface stockpile design was to simply maintain enough bench access for Benches seeding equipment. were generally left 15 to 20 feet wide, slopes at the angle of repose (approximately 1-1/2:1), and tops rough contoured by dozers to assure seeding equipment access. Lift heights between benches had no restrictions.

Under the Minnesota Mineland Reclamation Law, lifts on surface stockpiles can be no higher than forty (40) feet, benches no narrower than thirty (30) feet, and slopes between benches shaped no steeper than 2-1/2:1. Benches must also be sloped towards the interior of the stockpile to control runoff (Figure 2).




Figure 2. Surface Stockpile Design Standards

Rock Stockpiles. Rock overburden is normally broken into two categories: non-economic material with 10% magnetic iron content or above is classified as while lean taconite. material containing less than 10% mag iron is considered waste rock. The two types of rock are stockpiled separately. During the 1970's the company's design standards for rock and lean ore stockpiles included narrow benches and lift heights between benches of 30 - 50 feet. On stockpiles close to highways or other public facilities, surface sheathing was often done as the first step in establishing a vegetative screen to improve aesthetics. Depth of till material varied from six inches to three or four feet. In many cases, enough surface was available from stripping operations for dozers to rough grade the flat areas and push ample till over the crests to cover the angle of repose slopes.

Post 1980 design standards include bench widths no narrower than thirty (30) feet (designed to control runoff) and slopes between benches no steeper than the angle of repose. Two (2) feet of surface material must be placed on all benches and tops of rock and lean ore stockpiles to facilitate vegetation Lift heights between establishment. benches are normally kept at thirty (30) feet or lower, but may be placed at forty (40) feet if the slopes between benches are sheathed and vegetated (Figure 3a and 3b). Research is currently underway on our property reduce the sheathing depth to requirement to six (6) inches.

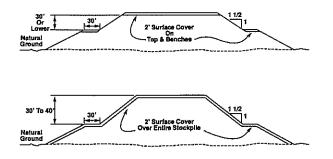


Figure 3A & 3B. Rock Stockpile Design Standards. 0'-30' Lift Heights; 30'-40' Lift Heights

Vegetation Establishment Procedure

The common denominator for vegetation establishment on pitwall slopes, surface and rock stockpiles is the planting medium - glacial till material. Many years of testing plant materials and nutrient amendments have led to the use of standard fertilizer application and perennial seed mix rates on most mine reclamation projects. In 1991, we used fifty-seven lbs./acre available NPK fertilizer and our standard mineland reclamation seed mix consisting of:

SPECIES	RATE (LBS/ACRE)		
	BUL	<u>PLS</u>	
Red Fescue (<u>Festuca rubra</u>)	10	7.8	
Smooth Brome (Bromus inermis)	10	7.6	
Timothy (Phleum pratense)	5	4.2	
Oats (Avena sativa)	15	13.4	
Sweetclover (Melilotus alba)	5	4.2	
Birdsfoot Trefoil (Lotus			
<u>corniculatus</u>)	15	12.5	
White Dutch Clover			
(<u>Trifolium repens</u>)	5	4.2	
Total	<u>65</u>	<u>53.9</u>	

All Legumes are pre-inoculated with nitrogen bacterium supplemented with twice the recommended rate of inoculum when applied by hydroseeder. Other seed species (including a wildflower mix) are often tried to test their adaptability to site specific situations.

The actual operation is done by employees using in-house company equipment. A Finn Bantam 8 Hydroseeder is pulled by either a dual rear wheel flatbed truck or a D-6 crawler. tractor is preferred in most areas due to its versatility in rocky, steep or muddy terrain. All four tires on the hydroseeder have been foam-filled to eliminate downtime from flat tires. If a water source is not readily available near the project, a 6,000 gallon tank trailer is placed on-site to supply the hydroseeder.

Seed and fertilizer are applied together in one or two acre loads, with one fifty (50) lb. bale of wood fibre mulch added (to suppress foaming) per 800 gallon tankfull of water. Seeded areas are not normally mulched and maintenance is done as required until the site stabilizes and the vegetative community is self-sustaining.

Some of the more successful tree species which have been planted or volunteered on large scale reclamation include: Red Pine (Pinus sites resinosa), Jack Pine (Pinus banksiana), Hybrid Poplar (Populus X), Trembling Aspen (Populus tremuloides) and Paper Birch (<u>Betula papyrifera</u>). We are currently testing black locust (Robinia pseudoacacia) in 4' x 4' spacing for potential use as a "living fence" to restrict access to pit highwall areas.

In accordance with the Mineland Reclamation Law, all vegetation must meet three (3) year density standards of 90% ground cover (5 year for south and west aspect slopes). After ten (10) years, the site must be supporting a vegetative community with characteristics similar to those in an approved reference area. If this situation exists as per DNR inspection, the mine owner may apply for release from further reclamation liability.

Cost Summary.

Table 2 summarizes costs associated with the reclamation of mining landforms. Material movement is not considered, since it is a mining cost which would be incurred even if reclamation work were not done.

TABLE # 2. RECLAMATION COSTS* - MINING AREAS

Operation	<u>Cost/Unit</u>	Hate	Cost/Acre
Site Preparation: Labor & Equipment ¹	\$53.62/Hr.	0.175 Acre/Hr.	\$307
Seeding: Labor & Equipment ²	\$100/Hr.	1 Acre/Hr.	100
Seed ³	\$1.08/L.b.	65 Lbs./Acre	69
Fertilizer ⁴	\$228/Ton (11.4¢/Lb.)	300 Lbs./Acre	34
Total Cost - Site Preparati	\$510/Acre		

*1991 Costs/Prices

1. D-9L Tractor & Operator

2. D-6 Tractor & Operator Pulling Bantam "8" Hydroseeder & Operator

3. LTV Steel Mining Company Standard Reclamation Mix

4. 19-19-19 NPK Analysis Fertilizer

Tailing Reclamation

At near full production, LTV Steel Mining Company generates 48,000 tons of daily and has tailings deposited approximately 500 million tons into our four-celled basin area since the plant began operation in 1958. Tailings are the siliceous waste product of our conventional rod and ball mill grinding circuit, including fine screening. flotation and magnetic separation. After the extractable iron is removed from the ground crude ore, tailing is pumped as a 40% solid (by weight) to the 3,100 acre tailing basin. It is spigoted at predetermined locations around the periphery and allowed to towards the basin interior. flow Naturally, the larger particles settle out first, with the finer material being deposited near the beach areas. A sequence of spigoting and pushing the coarser tailing up with dozers to form five (5) foot lifts along the basin edge is continued until a vertical twenty (20) foot dam lift has been completed. A thirty (30) foot bench is then reserved and a new lift started, causing the basin to rise in terracelike steps. This is referred to as the upstream method of dam construction (Figure 4).

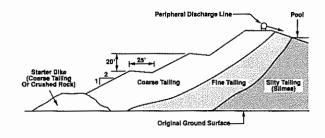


Figure 4. Typical Upstream Method of Tailing Dam Construction

The material used for dam construction is taken from tailing deposition areas where up to 75% of the tailings are larger than 65 mesh (Figure 5).

On the other hand near the beaches, where most of the silty tailings (slimes) come to rest, as much as 93% will pass through a 200 mesh screen (Figure 6).

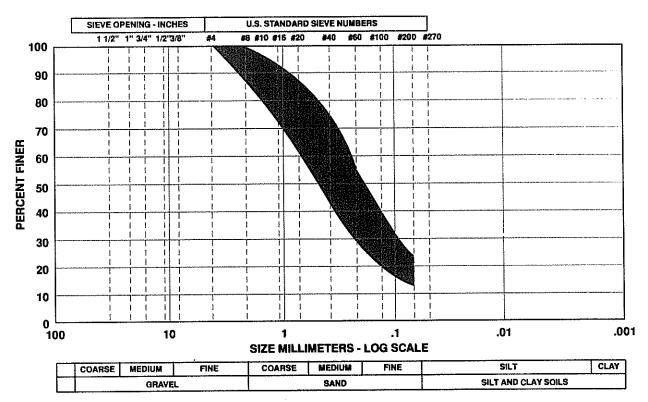


Figure 5. LTV Steel Mining Company Coarser Tailing Grain Size Distribution

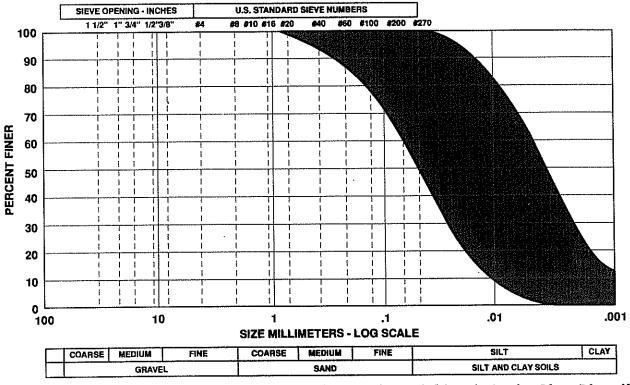


Figure 6. LTV Steel Mining Company Silty Tailing (Slimes) Grain Size Distribution

Evaluation of the general physical and chemical properties of tailing (Table 3) has revealed that this sterile rock flour contains nothing toxic to plant growth and pH adjustments are not necessary. Surprisingly, tailing contains ample available quantities of potassium, one of the major nutrients required by vegetation. Problems which do need to be addressed, however, include the material's extreme nitrogen and phosphorus infertility. droughty surface conditions on the well drained dam backslopes and high temperatures on south and west aspect slopes.

TABLE # 3. GENERAL PHYSICAL & CHEMICAL SOIL PROPERTIES OF LIVSMC TAILINGS

Soil Properties	<u>Coarse Tailings</u>	<u>Fine tailings</u>
Texture	Medium Sand	Silt
Compaction	Compacts Mod. Well	Compacts Well
Drainage	Well Drained	Poorly Drained
Organic Matter	None	None
Rock Content	None	None
рН	7.4 - 8.4	7.4 - 8.4
Avail. Nitrogen	None	None
Phos. (P ₂ O ₅)	None	None
Potassium (K ₂ O)	200+Lbs./Acre	200+Lbs/Acre
Toxicity to		
Vegetation	None	None
Color	Gray	Gray
Reflectivity	Low	Low

We have already mentioned that initial research to stabilize taconite tailing started in 1948. During the late 60's and early 70's, efforts concentrated on tests to determine fertilizer rates, planting methods, and moisture/ species adaptation temperature control techniques which could be used to develop a reclamation operating plan for our commercial plant's large tailing basin. That research standard leap, from to operating procedures, was made in the

middle 1970's and is reflected in our present day program.

It is not the intent of this paper to discuss the complete development of company's tailing reclamation our program - Sam Dickinson has made some very comprehensive presentations on the Rather, we would like to subject. review current reclamation operations on our basin 20 plus years after large scale plantings began. To do this, we will break the tailing areas down into two sections: temporary stabilization in the active interior of the basin and permanent stabilization on the backslopes of the dams. It must be said here that the 1980 Mineland Reclamation Law did not change our design criteria on the tailing basin. Vegetation, however, must meet the same density and composition standards that were previously outlined in the mine area portion of this paper.

Interior Stabilization

Stabilization on the poorly drained, relatively flat basin interior is strictly a temporary treatment, with temporary being defined as anywhere from two weeks to 10 years. The goal of our program here is to effectively and cheaply control fugitive dust while providing food and cover for wildlife Water levels in wherever practical. the basin are held as high as possible, keeping most of the fine tailings under water and not susceptible to wind Very minor site preparation erosion. is required due to the flat nature of the basin's interior.

<u>Short-Term Chemical Treatment</u>. In exposed deposition areas that will be dormant less than one growing season, planting vegetation is not feasible. Here we use a 1:6 lignin sulfonate/ water mix to control dust until the area is reactivated. The cheap and readily available pulp and paper mill by-product is applied by company crews to the fine tailing area using a flextrac trailer equipped with a tank, pumping system, and 30' wide spray Approximately 1 acre can be boom. stabilized with the 1,300 gallon payload of mixed chemical. High flotation equipment must be used to pull the heavy trailer because the fine tailing sub-surface can be very soft. Since lignin sulfonates are water quickly soluble and leach when subjected to heavy rains, multiple applications for short-term dust control are possible. Nelson, Yardley and Lacabanne (1977) found that lignin sulfonate was still effective on taconite tailings after 24 months under static conditions. Through many years of testing various chemicals, we have found that lignin sulfonates are the most cost/effective choice in our situation for short term stabilization.

Veget<u>ative</u> Treatment. Vegetative preferred stabilization is the treatment on interior areas which will be inactive for one or more growing Certainly it is more seasons. aesthetically pleasing than chemical treatment, and although initial costs may be slightly higher, longevity and wildlife benefits more than balance out In contrast with the difference. reclamation work done in the mining areas, vegetation establishment on the tailing basin is done by contract to our specifications, with the successful bidder providing all equipment, seed, fertilizer and mulch necessary to complete the job.

Most planting on the interior, or beach areas, is done between May 15th and June 10th to take advantage of good spring moisture conditions. In the past few years, however, we have seeded and fertilized frozen "slime" areas in late March with successful results. 300 lbs/acre 11-55-0 fertilizer and a seed mix consisting of 40 bulk lbs/acre Japanese Millet and 5 bulk lbs/acre Redtop were broadcast over areas which are inaccessible after they thaw. Vegetation densities have been adequate to control dust for two years if the areas are not disturbed by additional deposition.

Reclamation equipment can usually work within fifty (50) feet of the water's edge on freshly deposited silty tailing. First, sections of the basin interior are evaluated for dust liftoff potential and future scheduled In areas which will be deposition. undisturbed for one or two growing seasons, fertilizer is mechanically spread at the rate of 80 lbs/acre available nitrogen and phosphorus. conventional Discing with farm equipment follows to work the nutrients into the tailing four to six inches. Experience has shown that phosphorus tends to bind up with the fine tailing fraction, and must be worked in to good root development obtain (Dickinson, 1975). Broadcast seeding with either Barley (<u>Hordeum vulgare</u>) 100 bulk lbs/acre, Sunflowers (Helianthus spp) 100 bulk lbs/acre or millet (Setaria spp) 30 bulk lbs/acre is followed by cultipacking to firm the loose tailing. No mulching is normally required on interior plantings because the water table is close to the Even though these crops die surface. after one year's growth, enough dry plant material remains to effectively control dust for 2 years. Using the same fertilizer rates and planting techniques, one hundred (100) bulk lbs/acre of Spring Seeded Rye (Secale or Buckwheat (Fagopyrum cereale) planted esculentum) are in areas to three vears two requiring addition stabilization. In to providing excellent food for wildlife, both species display greater longevity than other inexpensive grains due to seed setting and reseeding habits. Additional nutrient supplements beyond those used for one or two year plantings are not required.

Areas which will be dormant for more than three years require longer lived species. Two perennial grass/legume mixes which have been successful on LTV Steel Mining Company's basin interior are:

SPECIES	<u>RATE (L)</u> <u>BULK</u>	BS/ACRE) PLS
Oats (<u>Avena sativa</u>) Redtop (<u>Grostis alba</u>) Red Fescue (<u>Festuca rubra</u>) Alfalfa (<u>Medicago sativa</u>)* Birdsfoot Trefoil (<u>Lotus</u> <u>corniculatus</u>)* Total	25 8 10 6 <u>6</u> 55	22.3 5.8 7.8 5.3 <u>5.0</u> <u>46.2</u>
Buckwheat (<u>Fagopyrum</u> <u>esculentum</u>) Red fescue (<u>Festuca rubra</u>) Sweetclover (<u>Melilotus alba</u>)* Total	50 10 <u>5</u> 65	41.0 7.8 <u>4.2</u> 53.0

*Pre-Inoculated

Refertilization to supplement the initial base application of 80 lbs/acre available N and P is normally not required, but has been done on occasion to improve vigor and density. Other treatments which have been tried with success in recent years to improve stand quality include use of "green manure" cultivation and controlled burning.

Backslope Stabilization

Stabilization of the well drained tailing dam backslopes is a permanent treatment well adapted to reclamation which emphasizes the use of vegetation. Here our primary goal is complete dam stability through good engineering design and operating procedures. A self-sustaining community of perennial grasses and legumes is a vital part of the system - effectively controlling erosion which could threaten the dam's integrity. Another objective is to give the area future utility for nonmining uses such as wildlife habitat.

Site Preparation. After a twenty (20) foot lift of tailing has been completed, the backslopes are shaped to 2:1 and an 18 inch berm established on outside edge of the the bench immediately below the newly shaped This design effectively ponds slope. runoff water until it disappears through evaporation and infiltration. Sloping used to be done with crawler tractors, but a new method has been developed by the tailing basin section of our Ore Dressing Department. Ιt involves dragging a large, 40 foot "I" beam along the bank until the desired slope is achieved. The beam is anchored top and bottom by large rubber-tired dozers. Savings in time equipment/operator costs are and striking - a 1000 foot long slope which would have taken 1 week to do with a crawler tractor now is done and ready for seeding in 2 hours.

Seeding Operation. Backslope seeding is being done successfully in the spring, early fall or as a dormant planting in October. In our efforts to establish a self sustaining plant community on the basin slopes, the first step is to boost the nutrient levels in the coarse tailing material. Fifty-five (55) lbs/acre available nitrogen and 320 lbs/acre available phosphorus are sprayed on the prepared slopes with a hydroseeder. The fertilizer is then worked into the tailing four (4) to six (6) inches using a klodbuster. Next, a proven perennial grass/legume mixture îs spread by hydroseeder and the seed covered by dragging a light chain along the slope. The klodbuster was recently tested for its seed covering capabilities but we found that a high percentage of the seed was buried too deep for effective germination.

Two seed mixes currently being used at LTV Steel Mining Company for effective backslope tailing reclamation are:

SPECIES	RATE (LB	S/ACRE)
	BULK	PLS
Canada Bluegrass (<u>Poa compressa</u>)	10	6.8
Redtop (<u>Agrostis alba</u>)	5	3.6
Cicer Milkvetch (Astragalus cicer)*	20	16.1
Birdsfoot Trefoil (Lotus corniculatus)* 20	16.7
Perennial Ryegrass (Lolium perenne)	10	8.3
Total	65	<u>51.5</u>
Smooth Brome (<u>Bromus inermis</u>)	10	7.6
Red Fescue (<u>Festuca rubra</u>)	10	7.8
Perennial Ryegrass (Lolium perenne)	10	8.3
Alfalfa (<u>Medicago sativa</u>)*	20	17.8
Birdsfoot Trefoil (Lotus		
corniculatus)*	_20	<u>16.7</u>
Total	<u>_70</u>	<u>58.2</u>

*Pre-Inoculated and Supplemented

The heavy seed rates, especially the loading of legumes, were developed one, this is a for two reasons: practice that has shown excellent longterm results in Ontario, Canada, and is doing a good job for us; and two, most seedings in recent years have been dormant and rates are high to allow for in As other depredation. seed perennial mixes we use, legumes are pre-inoculated and supplemented with nitrogen bacterium in the hydroseeder tank.

Normal practice on the tailing basin is to mulch all permanent plantings to control moisture and surface temperature during germination and early growth stages. Up until 1990, our standard mulch consisted of two (2) tons of straw or hay blown onto the seedbed with 250 gallons of asphalt per acre. Although we have always had a few problems with wind roll-up, none have ever compared with the 15 acre mulch failure (out of 32 acres) which we experienced two years ago. We are currently researching different mulches and tacking agents which will hopefully neutralize the compound problem of high basin heights and heavy wind conditions. To date, a combination of straw or hay tacked with newsprint hydromulch shows the most promise.

Cost Summary

Table 4 summarizes the current costs associated with stabilization and reclamation of taconite tailings.

TABLE	#	4.	STABILIZATION AN	D	RECLAMATION	COSTS	-
TACONI	TE	TA	ILINGS		•		

Stabilization Type	Effective- M	lainte- App Dol	rox. Cost ⁱ Llars/Acre
Chemical-Lignin Sulfonate	Good	Moderate	119
Vegetative Temporary-Grains	Excellent	Minimal	140
Temporary-Perennial Seed Mix	Excellent	Minimal	170
Permanent ²	Excellent	Minimal	1,046

1. 1991 Cost Figures

2. Includes Mulching and Site Preparation

Summary

Over forty years ago, visionaries laid the foundation of an idea that would one day turn thousands of acres of mining waste on the Mesabi Iron Range back into productive land. Many problems had to be overcome during the infant stages of our land reclamation program, and the challenge continues We are very grateful to today. organizations the Soil like Conservation Service, the Bureau of Mines, the University of Minnesota and others who gave and continue to give freely of their knowledge, ideas and encouragement in the name of Natural Resource Conservation.

Part of a land use philosophy called Multiple Resource Management, LTV Steel Mining Company's Reclamation Programs are meeting both short-term operational objectives and long-term land stewardship goals. Selfsustaining, perennial seed mixes and trees have been used to stabilize stockpiles, mine pitwall, tailing beaches, tailing basin backslopes and other but no less many smaller important areas. In the process, we producing food and creating are permanent habitat for many different species of animals and birds, including deer, bear, moose, fox, wolves, many rodents, geese, cormorants, ducks, grouse, blue heron and raptors of many varieties.

LTV Steel Mining Company is an organization that produces high quality iron ore pellets which ultimately steel products become fine for families, business, agriculture, transportation and national defense. We are also a company with a proven commitment to maintain the high quality of the environment in which we live and work.

LTV Steel Mining Company - a company learning from the past, and preparing for the future.

Literature Cited

- Dickinson, S. K., Jr., 1975, Revegetation of Taconite Tailing. <u>In</u>: Mineral Waste Stabilization Liaison Committee Meeting Proceedings. 7p.
- Ebasco Services Incorp. 1977, Erie Mining Company Tailing Dam Investigations and Analysis. Engineering Report. 15p
- Nelson, C. R. Yardley, D. H. And Lacabanne, W. D. 1977. Mitigation of Dust from Taconite Tailings. <u>In</u>: Proceedings, Annual Minnesota Section AIME & Mining Symposium Duluth, MN